







CBR Driving data

Diana Schippers – Information Manager David Stefan – R&D Consultant





How can driving data support and objectify the

examiners verdict?



Proof of concept





Proof of Concept Driving Data:

No expectations, no result = result

Using the knowledge and knowhow from our own professionals

Multidisciplinary team, using external force to enhance progress

Data analysis, sensors

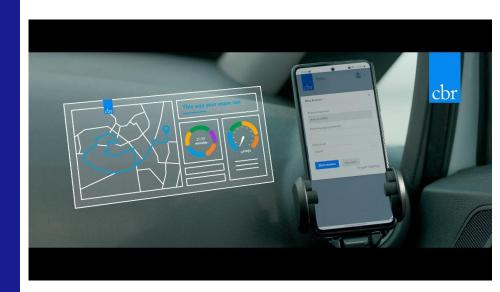


Result 1/4 Generate Driving Data

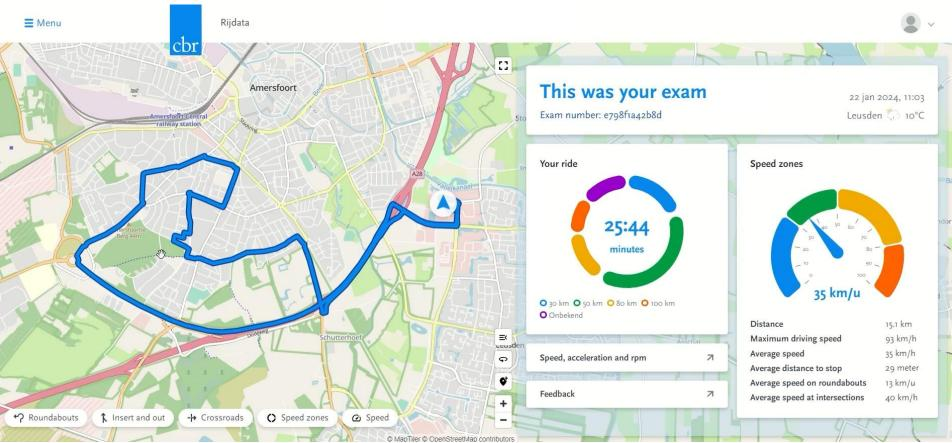




- Using the mobile device as sensor
- Start/stop exam and stream data live during the exam
- Process and store data in CBR cloud
- Dashboard ready in 2 minutes







Result 2/4 Dashboard Overview

General information

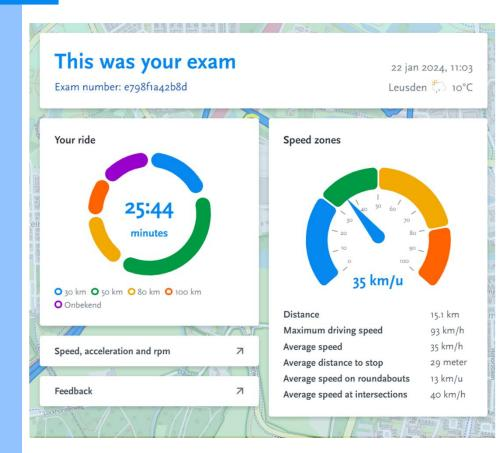
- Date and time
- Weather
- Exam location

Statistics

- Total driving time
- Speed zones
- Averages



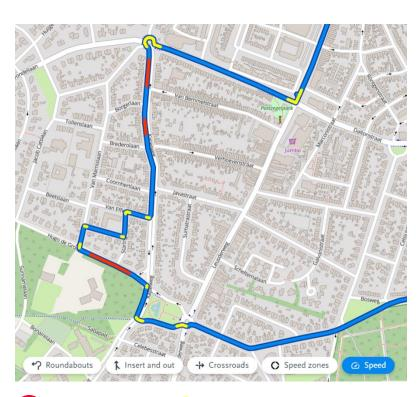
cbr

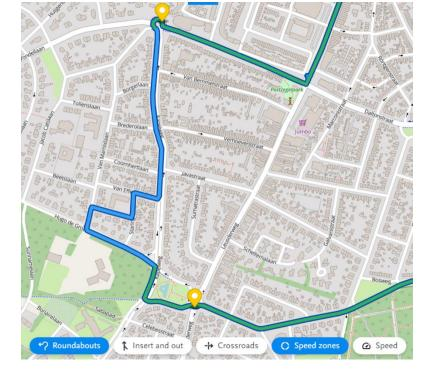


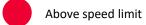
Result 3/4

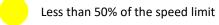
















50 km

Result 4/4







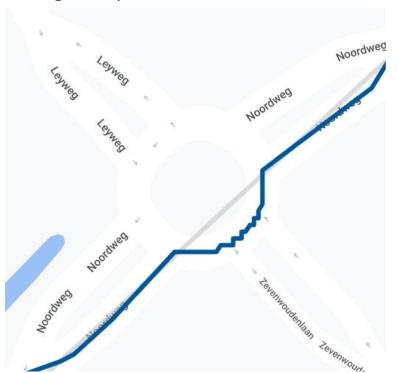
Data Quality



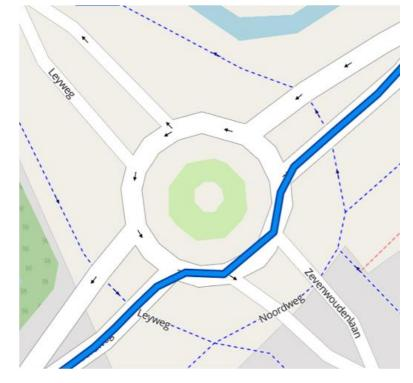


#1 priority

Google Maps



CBR driving data



Experience









Experience











Experience











Future goals, The way forward

- More research
- Sensors
- 360° camera
- Data analysis
- Privacy & Security
- Candidate needs



Future goals, The way forward













CBR Innovates!